

# Introducing the Specifications of the Metro Ethernet Forum

# Introducing the Specifications of the Metro Ethernet Forum

MEF 2	Requirements and Framework for Ethernet Service Protection
MEF 3	Circuit Emulation Service Definitions, Framework and Requirements in Metro Ethernet Networks
MEF 4	Metro Ethernet Network Architecture Framework Part 1: Generic Framework
MEF 6	Metro Ethernet Services Definitions Phase I
MEF 7	EMS-NMS Information Model
MEF 8	Implementation Agreement for the Emulation of PDH Circuits over Metro Ethernet Networks
MEF 9	Abstract Test Suite for Ethernet Services at the UNI
MEF 10	Ethernet Services Attributes Phase I
MEF 11	User Network Interface (UNI) Requirements and Framework
MEF 12	Metro Ethernet Network Architecture Framework Part 2: Ethernet Services Layer
MEF 13	User Network Interface (UNI) Type 1 Implementation Agreement
MEF 14	Abstract Test Suite for Ethernet Services at the UNI
MEF 15	Requirements for Management of Metro Ethernet Phase 1 Network Elements
<b>MEF 16</b>	Ethernet Local Management Interface
	* MEF 10 * replaced MEF 1 and MEF 5



## Introduction

MEF 2	Requirements and Framework for Ethernet Service Protection
Purpose	Defines a broad frame work for hop-by-hop and end-to-end service level protection.
Audience	Equipment Manufacturers building devices that will carry Carrier Ethernet Services. Useful for Service Providers architecting their systems.
	Technical Committee Architecture Area

**Ethernet Services "Eth" Layer Service Provider 1 Service Provider 2 Metro Ethernet Metro Ethernet** Network Network Subscriber UNI I-NNI UNI E-NNI **Subscriber** I-NNI Site **ETH** Site ETH ETH ETH ETH ETH UNI-N **UNI-C UNI-N UNI-N UNI-N UNI-C** 

UNI: User Network Interface, UNI-C: UNI-customer side, UNI-N network side NNI: Network to Network Interface, E-NNI: External NNI; I-NNI Internal NNI EVC- Ethernet Virtual Circuit



# MEF 2: Ethernet Protection Framework & Requirements

#### Industry first Ethernet protection document

#### A requirements document

- Comprehensive protection requirements for successful implementation of carrier-class Ethernet
- Sub 50 ms resiliency is, among others, a critical requirement

#### A framework document

- Aggregated Line and Node Protection (ALNP)
- End-to-End Path Protection (EEPP)
- MP2MP protection service for ELAN services
- Link Protection based on Link Aggregation



### **MEF Protection Framework**

- MEF 2 Defines a broad frame work for hop by hop and end to end service level protection
  - It defines a standardized list of terms to enable SLAs to be well defined around protection events
  - It allows the MEN to leverage any underlying transport layer protection type if it can enable end to end service protection



# **Protection Types**

#### The Protection Type 1+1

- uses the protection resources at all times for sending a replica of the traffic. The protection merge point, where both copies are expected to arrive, decides which of the two copies to select for forwarding.
- The decision can be to switch from one resource to the other due to an event like resource up/down etc. or can be on a per frame/cell basis.

#### The m:n Protection Type

- provides protection for n working resources using m protection resources. The protection resources are only used at the time of the failure.
- The protection resources are not dedicated for the protection of the working resources,



#### **MEF Protection Mechanisms**

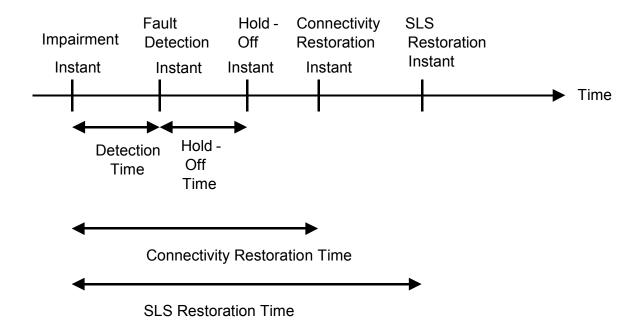
#### 4 Defined:

- Aggregated Line and Node Protection (ALNP) service
  - provides protection against local link and nodal failure by using local path detour mechanisms
- End-to-End Path Protection (EEPP) service
  - ability to provide a redundant end-to-end path for the primary path.
- MP2MP protection service for ELAN services
  - Split Horizon bridging with full mesh connectivity.
  - Spanning Tree or Rapid Spanning Tree.
  - Link Redundancy.
- Link Protection based on Link Aggregation
  - allows one or more Ethernet links connecting the same two nodes to be aggregated into a Link Aggregation Group (LAG)



# Illustration of event timing

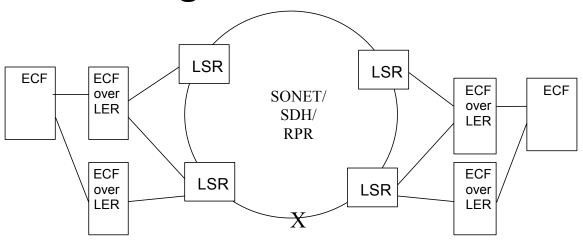
- Timing is critical as SLAs are based on SLS restoral times
  - Detection time has to be a small fraction of this to be effective
  - The bar is set at 50ms by today's legacy services
  - Ethernet needs to match or beat to be effective.





# **SONET etc...Protection Comparison**

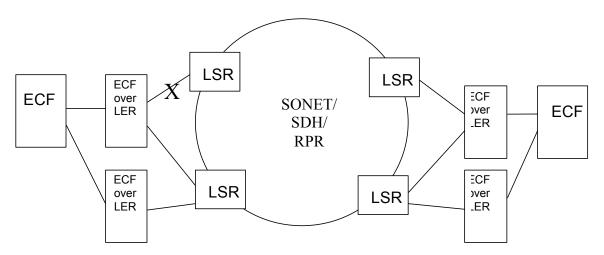
Works on Ring – not outside





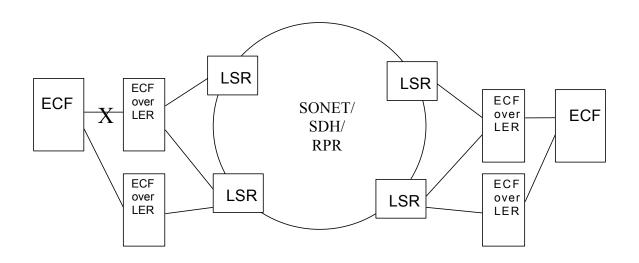
# **MPLS...Protection Comparison**

 Failure cannot be repaired by SONET/SDH (BLSR, UPSR) or RPR; it can be repaired by MPLS





# ETH Layer...Protection Comparison



- Failure can be restored by the ETH layer
  - not by MPLS, SONET/SDH/RPR



# **Key Protection Requirements**

- 1. MUST be possible for a subscriber to request different protection parameters for Ethernet services.
- 2. An EVC MUST be protected along all ETH-trails
- 3. Protection parameters MUST be defined on the level of per-service or a group
- 4. An upper layer protection mechanism SHOULD be designed to work in conjunction with lower layer transport protection mechanisms
- 5. Restoration times that SHOULD be supported
  - Sub 50ms restoration time.
  - Sub 200ms restoration time.
  - Sub 2 seconds restoration time.
  - Sub 5 seconds restoration time.
- 6 MEF Defines a list of Protection Control Parameters
  - 1 Hold-Off Time.
  - 2 Revertive/non revertive mode.
  - 3 Reversion (Wait To Restore) Time.
  - 4 Manual switch
  - 5 Forced switch
  - 6 Lockout



#### For Full Details ...

#### ... visit www.metroethernetforum.org

#### to access the full specification

